

Purchase or Rent To Own No Credit Check!

October 2023

LOFTED BARN

- 8ft wide painted sheds include 46" single door with 6' 3" wall.
- 8ft wide metal & vinyl sheds have 5ft double doors
- 10ft and wider sheds include double doors and 6'6" Sidewall







Size **Price** 36 mo. 60 mo. 8X12 3,222.00 149.17 116.74 10X12 3,754.00 173.80 136.01 10X16 4,488.00 207.78 162.61 10X20 5,330.00 246.76 193.12 5,245.00 242.82 190.04 12X20 285.69 223.59 12X24 7,102.00 328.80 257.32 371.62 12X28 8,027.00 290.83 12X32 8,957.00 414.68 324.53 12X36 9,888.00 457.78 358.26 14X32 10,519.00 486.99 381.12 14X36 536.34 11,585.00 419.75 14X40 12,651.00 585.69 458.37 16X36 13,282.00 614.91 481.23 14,493.00 16X40 670.97 525.11

Trusses Spaced 2ft On Center.

LOFTED GARDEN

- Lofted Garden has double doors and 2 windows with a 6'6" Sidewall.
- Lofted Garden Shed 10X12 includes only 1 window and double doors.



Vinyl Lofted Garden



Painted Lofted Garden

Size	Price	36 mo.	60 mo.
10X12	3,854.00	178.43	139.64
10X16	4,688.00	217.04	169.86
10X20	5,530.00	256.02	200.36
12X16	5,445.00	252.08	197.28
12X20	6,371.00	294.95	230.83
12X24	7,302.00	338.06	264.57
12X28	8,227.00	380.88	298.08
12X32	9,157.00	423.94	331.78
12X36	10,088.00	467.04	365.51
14X32	10,719.00	496.25	388.37
14X36	11,785.00	545.6	426.99
14X40	12,851.00	594.95	465.62
16X36	13,482.00	624.17	488.48
16X40	14,693.00	680.23	532.36

DELUXE GARDEN

(2) 2X3 & transom windows, single & double door, & lofts included. 6'6" Sidewall



Deluxe Garden Shed With Roof Overhang



Deluxe Lofted Garden Shed

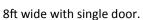
Size	Price	36 mo.	60 mo.
10X16	5,173.00	239.49	187.43
10X20	6,015.00	278.47	217.93
12X16	5,930.00	274.54	214.86
12X20	6,856.00	317.41	248.41
12X24	7,787.00	360.51	282.14
12X28	8,712.00	403.33	315.65
12X32	9,642.00	446.39	349.35
12X36	10,573.00	489.49	383.08
14X32	11,204.00	518.70	405.94
14X36	12,270.00	568.06	444.57
14X40	13,336.00	617.41	483.19
16X36	13,967.00	646.62	506.05
16X40	15,178.00	702.69	549.93

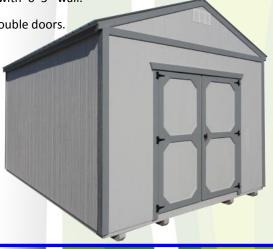
UTILITY

- ♦ 10ft and wider sheds have 7'8" sidewalls, double doors and 4ft shelf.
- ♦ 8ft wide sheds include 46" single door with 6' 3" wall.

8ft wide metal & vinyl sheds have 5ft double doors.





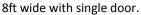


Size	Price	36 mo.	60 mo.
8X8	2,328.00	107.78	84.35
8X12	2,885.00	133.56	104.53
10X12	3,409.00	157.82	123.51
10X16	4,110.00	190.28	148.91
10X20	4,815.00	222.92	174.46
12X16	4,979.00	230.51	180.40
12X20	5,811.00	269.03	210.54
12X24	6,644.00	307.59	240.72
12X28	7,471.00	345.88	270.69
12X32	8,308.00	384.63	301.01
12X36	9,140.00	423.15	331.16
14X32	9,767.00	452.18	353.88
14X36	10,724.00	496.48	388.55
14X40	11,678.00	540.65	423.12
16X36	12,310.00	569.91	446.01
16X40	13,389.00	619.86	485.11

GARDEN SHED

- ♦ 10ft and wider sheds have 7'8" sidewalls, 2X3 window. double doors and 4ft shelf.
- 8ft painted wide sheds include 2X3 window & 46" single door with 6' 3" wall.
- ♦ 8ft wide metal & vinyl sheds have 5ft double doors.







			-
Size	Price	36 mo.	60 mo.
8X8	2,428.00	112.41	87.97
8X12	2,985.00	138.19	108.15
10X12	3,509.00	162.45	127.14
10X16	4,210.00	194.91	152.54
10X20	4,915.00	227.55	178.08
12X16	5,079.00	235.14	184.02
12X20	5,911.00	273.66	214.17
12X24	6,744.00	312.22	244.35
12X28	7,571.00	350.51	274.31
12X32	8,408.00	389.26	304.64
12X36	9,240.00	427.78	334.78
14X32	9,867.00	456.81	357.50
14X36	10,824.00	501.11	392.17
14X40	11,778.00	545.28	426.74
16X36	12,410.00	574.54	449.64
16X40	13,489.00	624.49	488.73

COTTAGE SHED

- ♦ 6'6" Wall Height. 16ft and longer include 2 windows. 12ft long includes 1 window.
- ♦ 8ft wide painted sheds have 46" single door and 6'3" wall height.
- ♦ 8ft wide metal & vinyl sheds have 5ft double doors.





Size	Price	36 mo.	60 mo.
8X12	3,086.00	142.87	111.81
10X12	3,605.00	166.90	130.62
10X16	4,404.00	203.89	159.57
10X20	5,101.00	236.16	184.82
12X16	5,273.00	244.12	191.05
12X20	6,106.00	282.69	221.23
12X24	6,933.00	320.97	251.20
12X28	7,766.00	359.54	281.38
12X32	8,598.00	398.06	311.52

October 2023



BARN

- 8ft painted wide barns include a 46" single wood door.
- 8ft wide metal & vinyl sheds have 5ft double doors.
- 10ft & 12ft wide barns have double doors.

Size	Price	36 mo.	60 mo.
8X8	2,240.00	103.70	81.16
8X12	2,705.00	125.23	98.01
10X12	3,151.00	145.88	114.17
10X16	3,768.00	174.44	136.52
12X16	4,460.00	206.48	161.59
12X20	5,157.00	238.75	186.85
12X24	5,862.00	271.39	212.39
12X32	7,336.00	339.63	265.80

Trusses Spaced 2ft On Center.

GARAGE

- Garage has 7'8" sidewalls, 9X7 garage door, wood entry door, and a 2X3 window.
- Metal & Vinyl Garages have 30" slab door.
- 2X6 Floor joist spaced 12"o.c.
- Double Floor add \$2 per square foot.
 - Insulated garage door add \$200.00

Size	Price	30 MO.	ov mo.
12X16	5,659.00	261.99	205.04
12X20	6,491.00	300.51	235.18
12X24	7,324.00	339.07	265.36
12X28	8,151.00	377.36	295.33
12X32	8,988.00	416.11	325.65
12X36	9,820.00	454.63	355.8
14X32	10,447.00	483.66	378.51
14X36	11,404.00	527.96	413.19
14X40	12,358.00	572.13	447.75
16X36	12,990.00	601.39	470.65
16X40	14,069.00	651.34	509.75
16X44	15,148.00	701.30	548.84
16X48	16,227.00	751.25	587.93
-			



LOFTED GARAGE



- Garage has 6'6" sidewalls, 9X7 garage door, wood entry door, and a 2X3 window.
- Metal & Vinyl Garages have 30" slab door.
- 2X6 Floor joist spaced 12"o.c.
- Double Floor add \$2 per square foot.
 - Insulated garage door add \$200.00



Garages floors have 2X6 floor joists 12" on center. For extreme duty applications, a double floor is available for an additional \$2 per square foot.

Size	Price	36 mo.	60 mo.
12X16	5,925.00	274.31	214.67
12X20	6,851.00	317.18	248.22
12X24	7,782.00	360.28	281.96
12X28	8,707.00	403.1	315.47
12X32	9,637.00	446.16	349.17
12X36	10,568.00	489.26	382.9
14X32	11,199.00	518.47	405.76
14X36	12,265.00	567.82	444.38
14X40	13,331.00	617.18	483.01
16X36	13,962.00	646.39	505.87
16X40	15,173.00	702.45	549.75
16X44	16,384.00	758.52	593.62
16X48	17,595.00	814.58	637.50

♦ Includes (4) 2X3 windows and a 9-lite entry door.

- ♦ Due to limited space, 10' wide has only 3 windows.
- 7'8" Wall Height. Choice of 4ft or 6ft Porch.



Size	Price	36 mo.	60 mo.
10X16	5,353.00	247.82	193.95
10X20	6,055.00	280.32	219.38
12X16	6,438.00	298.06	233.26
12X20	7,265.00	336.34	263.22
12X24	8,102.00	375.09	293.55
12X28	8,934.00	413.61	323.7
12X32	9,761.00	451.9	353.66
12X36	10,594.00	490.46	383.84
14X32	11,225.00	519.68	406.7
14X36	12,183.00	564.03	441.41
14X40	13,142.00	608.43	476.16
16X36	13,773.00	637.64	499.02
16X40	14,853.00	687.64	538.15
16X44	15,933.00	737.64	577.28
16X48	17,013.00	787.64	616.41

• Includes (4) 2X3 windows and a 9-lite entry door.

♦ Due to limited space, 10' wide has only 3 windows.

♦ 6'6" Wall Height. Choice of 4ft or 6ft Porch.



Size	Price	36 mo.	60 mo.
10X16	5,727.00	265.14	207.5
10X20	6,573.00	304.31	238.15
12X16	6,700.00	310.19	242.75
12X20	7,630.00	353.24	276.45
12X24	8,555.00	396.06	309.96
12X28	9,490.00	439.35	343.84
12X32	10,416.00	482.22	377.39
12X36	11,347.00	525.32	411.12
14X32	11,977.00	554.49	433.95
14X36	13,048.00	604.07	472.75
14X40	14,109.00	653.19	511.2
16X36	14,745.00	682.64	534.24
16X40	15,951.00	738.47	577.93
16X44	17,157.00	794.31	621.63
16X48	18,363.00	850.14	665.33

LOFTED CASITA

LOFTED CABIN

CABIN

Includes (4) 2X3 windows, 9-lite entry door, and double wood doors.

Brown Composite Deck

Gray Composite Deck



i

Proper insulation is required prior to heating inside a shed to prevent condensation. We recommend upgrading to our vinyl insulated windows if you are needing insulated / heated storage. Warranty does not cover condensation damage / mold caused by heating without adequate insulation.

6'6" Wall Height. 4ft X 12ft Porch

Size	Price	36 mo.	60 mo.
12X16	7,027.00	325.32	254.60
12X20	7,957.00	368.38	288.30
12X24	8,883.00	411.25	321.85
12X28	9,813.00	454.31	355.54
12X32	10,739.00	497.18	389.09
12X36	11,669.00	540.23	422.79
14X32	12,300.00	569.44	445.65
14X36	13,371.00	619.03	484.46
14X40	14,436.00	668.33	523.04
16X36	15,068.00	697.59	545.94
16X40	16,278.00	753.61	589.78



CHICKEN COOP

- Includes (4) 2x3 windows (1) Wood Door & (1) chicken door.
 - Nesting boxes are spaced 1 per foot, length of coop.
- Chicken coops must be ventilated properly to prevent condensation.
- Only available in LP SmartSide.
- Studs spaced 24" on center.

Size	Price	36 mo.	60 mo.
8X8	2,819.00	130.51	102.14
8X12	3,413.00	158.01	123.66
8X16	4,072.00	188.52	147.54

8X16 includes 2 runs with outside dividers & gate doors. Fence divider on porch only No dividers inside enclosure.



DOG KENNEL

Dog kennels include 1 window. 8X8 has 4ft porch with 1 run. 8X12 has 4ft or 8ft porch.(1 run)



Size	Price	36 mo.	60 mo.
8X8	2,819.00	130.51	102.14
8X12	3,413.00	158.01	123.66
8X16	4,072.00	188.52	147.54





PLAYHOUSE

Playhouses include wood entry door, 3windows, and a gable octagon window.

Size	Price	36 mo.	60 mo.
8X12	3,413.00	158.01	123.66
8X16	4,072.00	188.52	147.54
10X12	3,951.00	182.92	143.15
10X16	4,764.00	220.56	172.61



STUDIO SHED



Available in painted and urethane siding.

Size	Price	36 mo.	60 mo.
8X12	3,198.00	148.06	115.87
8X16	3,773.00	174.68	136.70
10X12	3,609.00	167.08	130.76
10X16	4,254.00	196.94	154.13


PAVILION

GAZEBO

Double Roof Pavilion Add 6%



Double Roof Gazebo



Single Roof Pavilion

 Add 25% for screen. Includes screen under floor and screen door.

standard. Add 8% for Stained Railing.

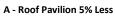
Paint colors on the back of brochure are colors

available for the posts and railing. Painted Railing is

♦ Add 8% for shingle roof on Gazebos and Pavilions.

Brown Composite Floor

Gray Composite Floor



Shown with optional screen





- Prices include 3 sections of bench.
- ♦ Additional bench section \$50.00.
- ♦ Additional 5ft swing \$400.00

Double Roof Octagon Gazebo				
Size	Price	36 mo.	60 mo.	
8X8 (no Swing)	4,995.00	231.25	180.98	
10X10 (no Swing)	5,462.00	252.87	197.90	
12X12 (no Swing)	6,077.00	281.34	220.18	
8X12 (w/Swing)	6,077.00	281.34	220.18	
10X12(w/Swing)	6,308.00	292.04	228.55	
10X16 w/Swing)	7,769.00	359.68	281.49	
12X16 (w/Swing)	8,308.00	384.63	301.01	
12X18 (w/Swing)	9,077.00	420.23	328.88	
12X20 (w/Swing)	9,538.00	441.57	345.58	
12X24 (w/Swing)	10,615.00	491.44	384.60	
12X30 (w/Swing)	13,615.00	630.32	493.30	

OPTIONS

4' Heavy Duty Ramp	200.00	18'' Octagon Window	100.00
6' Heavy Duty Ramp	250.00	2'x3' Window	100.00
8' Heavy Duty Ramp	300.00	3'x3' Window	125.00
6'X7' or 6'X6' Roll-Up Door	795.00	2'x3' Vinyl Insulated Window	200.00
9'X7' or 8'X7'Garage Door	795.00	3'x3' Vinyl Insulated Window	250.00
Insulated Garage Door Add	200.00	3'x4' Vinyl Insulated Window	260.00
Windows in Garage Door Add	350.00	Transom Windows (set)	150.00
Loft Door	100.00	3 Ft. Slab Door	150.00
1" Foam Insulation per sq. Ft	2.50	6 Ft. Double Slab Door	300.00
2' Shelving (per running ft)	8.00	46" Single Wood Door	100.00
4' Shelving (per running ft)	12.00	70" Double Wood Door	200.00
5' Swing	400.00	Solid Fiberglass Entry Door	430.00
12" on center floor joist.	200.00	Fiberglass Entry Door 9-lite	480.00
Double Floor add per sq. ft.	2.00	Custom Color Metal or Paint	100.00
Flower Box	40.00	Vinyl Siding (stock colors)	+ 10%
Shutters (set)	40.00	Custom Color Vinyl Siding	300.00
Cupola	350.00	Metal Wainscot	150.00
Build-on-site fee is additional 10 ^o	% (minimum \$1	,000.00) Full payment required for Build-on-site or	ders.

Hoosier Sheds

- ♦ 6 Year warranty on New Sheds.
- ♦ Used/Repo sheds do not have warranty.
- ♦ 2X6 floor joist & 2X6 loft joist 10ft and wider.
- 2X4 floor joist on 8ft wide sheds.
- Pressure Treated Floor Joist and Foundation Skids.
- 8ft & 10ft wide sheds have 2 skids.
- ◆ 12ft, 14ft, & 16ft wide sheds have 4 skids.
- Wall Studs spaced 16" on center on sheds with wood siding and vinyl siding.
- Wall Studs spaced 24" on center on sheds with metal siding and on chicken coops.
- Trusses spaced 24" on center.

www.hoosiersheds.com

Free Delivery and Setup Within 40 Miles!



Rent-To-Own was established as an alternative to mini-warehousing. Our no strings plan allows you to have your own storage facility for your backyard or business, when and where you need it. The low monthly rental rates are comparable to mini warehousing rates per square foot. You are not required to fill out a credit application, nor are you required to keep your building. Rent-to-own prices are based on 36 or 60 months.

Paint





Shingles



Urethane



Vinyl Colors



GAP GRAY

PEPPERCORN

SAGE GREEN